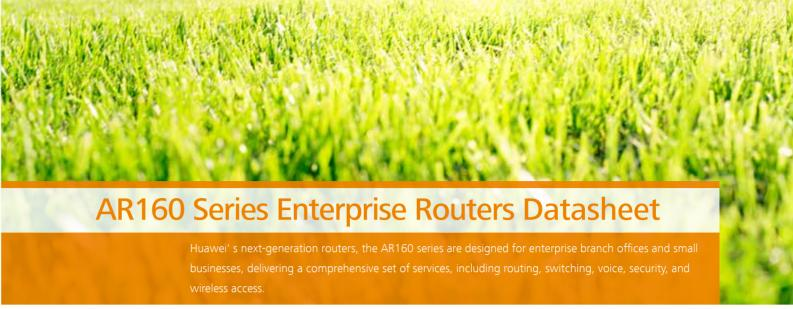
# Huawei AR160 Series Enterprise Routers Datasheet





HUAWEI TECHNOLOGIES CO., LTD.

# AR160 Series Enterprise Routers Datasheet



# **Product Overview**

The AR160 series are fixed interface routers that provide a comprehensive platform for a variety of network topologies, including IMS, NGN, WAN and PSTN. The AR160s also employ embedded hardware encryption for security as well as a voice Digital Signal Processor (DSP) for voice services.

The AR160 series are mature, stable and quiet routers that offer high performance functionality for small networks, enabling small businesses to greatly increase productivity at a lower cost.

AR160s are easy to deploy, configure and customize, greatly reducing cost of deployment and maintenance, while offering maximum value to customers. These models allow network administrators to expand their networks easily and quickly, saving time and costs. The routers support firewalls, call processing, and application program functionalities.

The AR160 series include the following models:

• AR161, AR161G-L, AR161W, AR169, AR169G-L, AR169W

• AR161F, AR161F-DGP, AR161FG-L, AR161FGW-L, AR161FW, AR161FV-1P, AR162F, AR168F, AR169F, AR169FVW,AR169FVW-8S, AR169FGW-L, AR169FGVW-L,AR168F-4P

- AR161EW, AR169EW, AR169EGW-L, AR161EW-LM1
- AR169CVW, AR169CVW-4B4S

The specifications for these models are shown in the following table.

# Table1: AR160 Models





• WAN speed with services (IMIX): 150 Mbps • Fixed ports: 4 x GE LAN(can be configured as WAN interfaces), 1 x GE WAN • Dimensions (H x W x D): 44.0 mm x 300.0 mm x 216.4 mm (1.73 in. x 11.8 in. x 8.5 in.)

• WAN speed with services (IMIX): 150 Mbps • Fixed ports: 4 x GE LAN(can be configured as WAN interfaces), 1 x GE WAN, FDD LTE Dimensions (H x W x D): 44.0 mm x 300.0 mm x 216.4 mm (1.73 in. x 11.8 in. x 8.5 in.)

AR161W	WAN speed with services (IMIX): 150 Mbps
	• Fixed ports: 4 x GE LAN(can be configured as WAN interfaces),
2	1 x GE WAN, 802.11 b/g/n • Dimensions (H x W x D): 44.0 mm x 300.0 mm x 216.4 mm
	(1.73 in. x 11.8 in. x 8.5 in.)
AR169	WAN speed with services (IMIX): 150 Mbps
	<ul> <li>Fixed ports: 4 x GE LAN(can be configured as WAN interfaces), 1 x VDSL2</li> </ul>
-	<ul> <li>Dimensions (H x W x D): 44.0 mm x 300.0 mm x 216.4 mm (1.73 in. x 11.8 in. x 8.5 in.)</li> </ul>
AR169G-L	
1 1	<ul> <li>WAN speed with services (IMIX): 150 Mbps</li> <li>Fixed ports: 4 x GE LAN(can be configured as WAN interfaces),</li> </ul>
	1 x VDSL2, FDD LTE
- Esser 0	<ul> <li>Dimensions (H x W x D): 44.0 mm x 300.0 mm x 216.4 mm (1.73 in. x 11.8 in. x 8.5 in.)</li> </ul>
AR169W	WAN speed with services (IMIX): 150 Mbps
	<ul> <li>Fixed ports: 4 x GE LAN(can be configured as WAN interfaces), 1 x VDSL2, 802.11 b/g/n</li> </ul>
· · · · · ·	<ul> <li>Dimensions (H x W x D): 44.0 mm x 300.0 mm x 216.4 mm (1.73 in. x 11.8 in. x 8.5 in.)</li> </ul>
uble2: AR160F Models	
AR161F	WAN speed with services (IMIX): 150 Mbps
	<ul> <li>Fixed ports: 4 x GE LAN(can be configured as WAN interfaces), 1 x GE Combo WAN</li> </ul>
VR	<ul> <li>Dimensions (H x W x D): 44.0 mm x 300.0 mm x 216.4 mm (1.73 in. x 11.8 in. x 8.5 in.)</li> </ul>
AR161F-DGP	WAN speed with services (IMIX): 150 Mbps
	<ul> <li>Fixed ports: 4 x GE LAN(can be configured as WAN interfaces), 1 x GE Combo WAN</li> </ul>
- No	<ul> <li>Dimensions (H x W x D): 44.0 mm x 300.0 mm x 216.4 mm (1.73 in. x 11.8 in. x 8.5 in.)</li> </ul>













WAN speed with services (IMIX): 150 Mbps
Fixed ports: 4 x GE LAN(can be configured as WAN interfaces), 1 x GE Combo WAN, 802.11 b/g/n
Dimensions (H x W x D): 44.0 mm x 300.0 mm x 216.4 mm (1.73 in. x 11.8 in. x 8.5 in.)

WAN speed with services (IMIX): 150 Mbps
Fixed ports: 4 x GE LAN(can be configured as WAN interfaces), 1 x GE Combo WAN, FDD LTE
Dimensions (H x W x D): 44.0 mm x 300.0 mm x 216.4 mm (1.73 in. x 11.8 in. x 8.5 in.)

WAN speed with services (IMIX): 150 Mbps
Fixed ports: 4 x GE LAN(can be configured as WAN interfaces), 1 x GE Combo WAN, FDD LTE, 802.11 b/g/n
Dimensions (H x W x D): 44.0 mm x 300.0 mm x 216.4 mm (1.73 in. x 11.8 in. x 8.5 in.)

WAN speed with services (IMIX): 150 Mbps
Fixed ports: 4 x GE LAN(can be configured as WAN interfaces), 1 x GE Combo WAN
Fixed Voice ports: 1 x VE1
Dimensions (H x W x D): 44.0 mm x 300.0 mm x 216.4 mm (1.73 in. x 11.8 in. x 8.5 in.)

WAN speed with services (IMIX): 150 Mbps
Fixed ports: 4 x GE LAN(can be configured as WAN interfaces), 1 x GE Combo WAN, 1 x SA
Dimensions (H x W x D): 44.0 mm x 300.0 mm x 216.4 mm (1.73 in. x 11.8 in. x 8.5 in.)

WAN speed with services (IMIX): 150 Mbps
Fixed ports: 4 x GE LAN(can be configured as WAN interfaces), 1 x G.SHDSL 4-pair, 1 x GE Combo WAN
Dimensions (H x W x D): 44.0 mm x 300.0 mm x 216.4 mm (1.73 in. x 11.8 in. x 8.5 in.)

AR168F-4P	MAN aread with carriess (MAY): 150 Mars	Table3: AR160E Models
	<ul> <li>WAN speed with services (IMIX): 150 Mbps</li> <li>Fixed ports: 4 x GE LAN(can be configured as WAN interfaces),</li> </ul>	AR161EW
	1 x GE Combo WAN, 4 x E1, 1 x G.SHDSL , 1 x RS232	
	<ul> <li>Dimensions (H x W x D): 44.0 mm x 300.0 mm x 216.4 mm (1.73 in. x 11.8 in. x 8.5 in.)</li> </ul>	9 9 <u>9</u> 9 9
AR169F	WAN speed with services (IMIX): 150 Mbps	
	<ul> <li>Fixed ports: 4 x GE LAN(can be configured as WAN interfaces), 1 x VDSL2 with bonding, 1 x GE Combo WAN</li> </ul>	AR169EW
* <b>H</b> - **** 0.	<ul> <li>Dimensions (H x W x D): 44.0 mm x 300.0 mm x 216.4 mm (1.73 in. x 11.8 in. x 8.5 in.)</li> </ul>	
AR169FVW	WAN speed with services (IMIX): 150 Mbps	
	<ul> <li>Fixed ports: 4 x GE LAN(can be configured as WAN interfaces),</li> <li>1 x GE Combo WAN, 1 x VDSL2 with bonding, 802.11 b/g/n</li> </ul>	AR169EGW-L
	• Fixed Voice ports: 4 x FXS, 1 x FXO	AK 169EGW-L
	<ul> <li>Dimensions (H x W x D): 44.0 mm x 300.0 mm x 216.4 mm (1.73 in. x 11.8 in. x 8.5 in.)</li> </ul>	
AR169FVW-8S	WAN speed with services (IMIX): 150 Mbps	
	<ul> <li>Fixed ports: 4 x GE LAN(can be configured as WAN interfaces), 1 x GE Combo WAN, 1 x VDSL2 with bonding, 802.11 b/g/n</li> </ul>	
	Fixed Voice ports: 8 x FXS, 1 x FXO	AR161EW-M1
	<ul> <li>Dimensions (H x W x D): 44.0 mm x 300.0 mm x 216.4 mm (1.73 in. x 11.8 in. x 8.5 in.)</li> </ul>	
AR169FGW-L	WAN speed with services (IMIX): 150 Mbps	
	<ul> <li>Fixed ports: 4 x GE LAN(can be configured as WAN interfaces), 1 x GE Combo WAN, 1 x VDSL2 with bonding, LTE FDD, 802.11 b/g/n</li> </ul>	
	<ul> <li>Dimensions (H x W x D): 44.0 mm x 300.0 mm x 216.4 mm</li> </ul>	
	(1.73 in. x 11.8 in. x 8.5 in.)	Table4: AR160C Models
AR169FGVW-L		AR169CVW
	WAN speed with services (IMIX): 150 Mbps	al la
	<ul> <li>Fixed ports: 4 x GE LAN(can be configured as WAN interfaces), 1 x GE Combo WAN, 1 x VDSL2 with bonding, LTE FDD, 802.11 b/g/n</li> </ul>	
	Fixed Voice ports: 4 x FXS, 1 x FXO	
tent entited	<ul> <li>Dimensions (H x W x D): 44.0 mm x 300.0 mm x 216.4 mm (1.73 in. x 11.8 in. x 8.5 in.)</li> </ul>	

WAN speed with services (IMIX): 600 Mbps
Fixed ports: 4 x GERJ45 LAN(can be configured as WAN
interfaces), 1 x GE Combo WAN
WLAN: 802.11a/b/g/n/ac/ac wave2, 4x4:4 MU-MIMO
Dimensions (H x W x D): 44.0 mm x 300.0 mm x 216.4 mm
(1.73 in. x 11.8 in. x 8.5 in.)

•

•

WAN speed with services (IMIX): 600 Mbps
Fixed ports: 4 x GERJ45 LAN(can be configured as WAN interfaces), 1 x VDSL2 with Bonding, 1 x GE Combo WAN
WLAN: 802.11a/b/g/n/ac/ac wave2, 4x4:4 MU-MIMO
Dimensions (H x W x D): 44.0 mm x 300.0 mm x 216.4 mm (1.73 in. x 11.8 in. x 8.5 in.)

WAN speed with services (IMIX): 600 Mbps
Fixed ports: 4 x GERJ45 LAN(can be configured as WAN interfaces), 1 x VDSL2 with Bonding, 1 x GE Combo WAN
WWAN: LTE FDD
WLAN: 802.11a/b/g/n/ac/ac wave2, 4x4:4 MU-MIMO
Dimensions (H x W x D): 44.0 mm x 300.0 mm x 216.4 mm (1.73 in. x 11.8 in. x 8.5 in.)

WAN speed with services (IMIX): 600 Mbps
Fixed ports: 4 x GERJ45 LAN(can be configured as WAN interfaces), 1 x GE Combo WAN
WLAN: 802.11a/b/g/n/ac/ac wave2, 4x4:4 MU-MIMO
Hard disk: 2.5-inch hard disk (optional)
Dimensions (H x W x D): 44.0 mm x 300.0 mm x 216.4 mm (1.73 in. x 11.8 in. x 8.5 in.)

WAN speed with services (IMIX): 150 Mbps
Fixed ports: 4 x GE LAN(can be configured as WAN interfaces), 1 x GE SFP, 1 x VDSL2, 802.11 ac/b/g/n
Fixed Voice ports: 4 x FXS, 1 x FXO
Dimensions (H x W x D): 30 mm x 270 mm x 155 mm (1.18 in. x 11.4 in. x 6.1 in.)



- WAN speed with services (IMIX): 150 Mbps
- Fixed ports: 4 x GE LAN(can be configured as WAN interfaces), 1 x GE SFP, 1 x VDSL2, 802.11 ac/b/g/n
- Fixed Voice ports: 4 x ISDN BRI, 4 x FXS, 1 x FXO
- Dimensions (H x W x D): 30 mm x 270 mm x 155 mm (1.18 in. x 11.4 in. x 6.1 in.)

# **Product Features and Benefits**

### Small Size and High Performance

- · More applications: Huawei series routers use the dual-core processor that isolates the control plane from the forwarding plane and processes more enterprise applications. Huawei series routers improve user experience for multimedia service when streams overlap.
- Higher performance: The AR160s can process various enterprise applications, and its service processing capability is four times that in the industry.
- · Greater potential: Huawei series routers provide the capability to migrate services to the 3G and LTE networks.

### Low Investment with High Returns

- Easy to construct: The AR160s supports plug-and-play, intelligent configuration, and deployment using the USB flash drive. It can function immediately after being installed. Users do not need to configure an IP address manually. The PPP and VPN indicators show the status of corresponding services. The AR160s helps to quickly construct an enterprise IT network.
- · Simplified solution: Huawei provides an all-around solution that integrates the routing, switching, voice, security, and wireless services. Customers can customize solutions as required.
- · Easy to expand: Huawei series routers have four/eight FE/GE ports, can access more employee for small enterprises. The two uplink WAN ports implement load balancing and link protection, maximizing the return on investments.

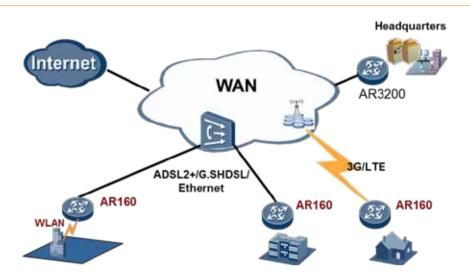
### Small footprint on a Comprehensive Platform

Maturity and Stableness: The AR160s uses the Huawei VRP operating system and VSP voice platform. In addition, the AR160s uses modularized hardware design, which brings good user experience.

- Low-noise office: Huawei series routers have no fan, which brings low noise and good user experience.
- Secure environment: The lightning failure rate of AR160s is only 3% of industry average. The AR160s can be applied in the harsh environment.

# Sample Deployments

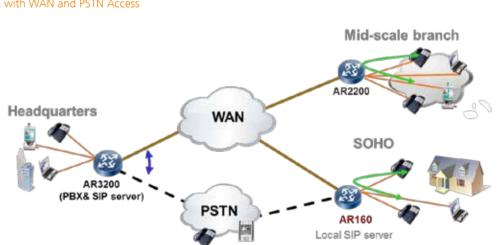
# WAN Access



Example deployment in branch networks for WAN access. In this example, the AR160s function as the egress routers on enterprise branch networks and provide multiple access methods, including Ethernet, xDSL, 3G, LTE and WLAN.

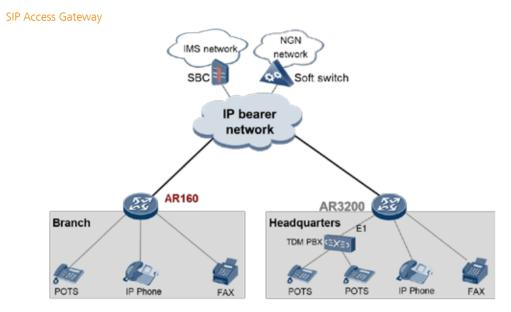
Enterprise Voice Services Deployment

IP PBX with WAN and PSTN Access



This illustration shows an AR160 series router deployed at an enterprise branch with access to a WAN and a PSTN. If a fault occurs on the WAN, the PSTN acts as a backup to the WAN and ensures that call services remain uninterrupted. AR160s are deployed at enterprise branch offices to provide intelligent, integrated dialing across the network. When deployed as voice service gateways, AR160s can function as IP PBX boxes and SIP access gateways.

IP PBX.AR160s have a built-in PBX, which supports the enterprise main number, interactive voice response (IVR), and billing guery functions. These features help enhance the corporate image of small businesses by allowing them to look more professional to their customers, while simultaneously improving the efficiency of their enterprise communications. SIP Server. AR160s have a built-in SIP server that ensures reliability of voice services. If the SIP server at the headquarters office becomes unreachable, the local built-in SIP server at the branch office ensures that communication remains uninterrupted between branch offices and the PSTN network.

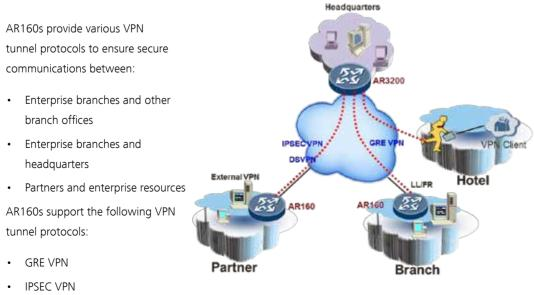


The AR160 series routers provide integrated voice, fax, and IP services. The AR160s can function as SIP access gateways for enterprise branch offices that transform traditional phone signals into Voice over IP (VoIP). Typically, AR160s are connected upstream from the IMS and NGN networks to enable anytime voice communication on any media, such as phones, handsets, and computers.

### VPN Deployment for Secure Enterprise Communications

### VPNs Connecting Branches and Partners to Headquarters

This illustration shows how to deploy AR160s using VPNs to connect branches and partners to headquarters.



- DSVPN
- L2TP VPN

AR160s support fast tunnel set-up and authentication.

# Wireless Access and Management in Branch

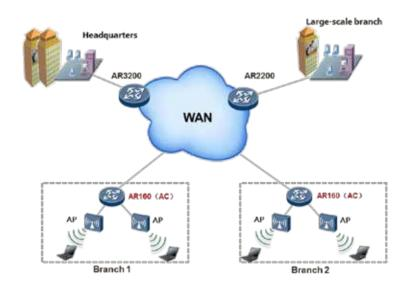
### 3G/LTEand Wi-Fi Wireless Access application

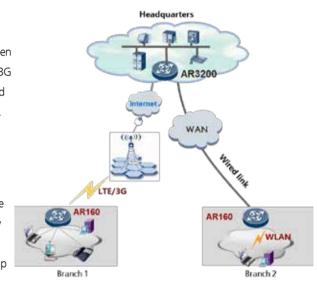
The AR160s routers complied with 3G and LTE standards including HSPA+and FDD LTE, meeting the wireless communication requirements between branches and the headquarters. In addition, the 3G or LTE data link can be used as a backup for wired link to protect the xDSL, FE/GE, and ISDN uplinks. The backup link improves network stability and reduces network construction costs.

Some models of AR160s routers are dual SIM devices, providing dual SIM standby. The customers can switch the SIM card manually according to 3G/LTE network standards. In addition, the device can switch to the backup SIM card when signal is weak to avoid link interruption

The AR160s routers integrated WLAN wireless access capabilities, support 802.11a/b/g/n standard communication, Built-in AC function make the deployment and management more conveniently. Its wireless features can meet users' demand for wireless access, and help enterprises to build a branch network flexibly.

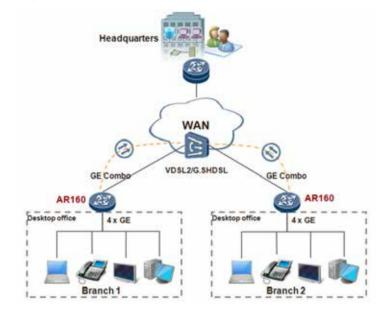
# Wireless AC Managementapplication





The AR160s routers integrated AC (Access Controller, a wireless controller) functionality, which can manage the wireless AP (Access Point, Access Point) in wireless LAN. AR supported rich certification and flexible user access control, which can provide security access guarantee for Wi-Fi users. The rich wireless capabilities integrated in one device, this can realize centralized management of wired and wireless network, meet the customers' requirements of building different scale enterprises networks.

# Copperand Fiber integration Access Solution



Huawei new generation AR160routers integrated 4 GE LAN and 1 GE WAN ports, some models support VDSL2 access, which can provide 100M access bandwidth (800 meters). This new box device can bring a high bandwidth experience to the enterprise and carriercustomers.

In the future, if the customers have optical access requirements, they don't need to replace the devices. As the GE WAN port supports Combo switch. The one box solution can meet the customers' requirements perfectly, therebyprotect their investments.



# **Technical Specifications**

Table 1: AR160s Technical Specifications

Item	AR161	AR161W	AR161G-L	AR169	AR169W	AR169G-L
		Hard	lware	'	,	
WAN speed with services* (IMIX)	150Mbps	150Mbps	150Mbps	150Mbps	150Mbps	150Mbps
Number of recommended users	50	50	50	50	50	50
Fixed WAN ports	1 x GE	1 x GE	1 x GE	1 x VDSL2 (compatible with ADSL2+ Annex A/M, Annex B/J. Support Vectoring)	1 x VDSL2 (compatible with ADSL2+ Annex A/M, Annex B/J. Support Vectoring)	1 x VDSL2 (compatible with ADSL2+ Annex A/M, Annex B/J. Support Vectoring)
Fixed Ethernet switching ports	4 x GE(can be configured as WAN interfaces)	4 x GE(can be configured as WAN interfaces)	4 x GE(can be configured as WAN interfaces)	4 x GE(can be configured as WAN interfaces)	4 x GE(can be configured as WAN interfaces)	4 x GE(can be configured as WAN interfaces)
Integrated LTE	-	-	FDD LTE	-	-	FDD LTE
Wi-Fi	-	802.11 b/g/n	-	-	802.11 b/g/n	-
USB 2.0 ports	1	1	1	1	1	1
Console ports	1	1	1	1	1	1
Memory size	512 MB	512 MB	512 MB	512 MB	512 MB	512 MB
Flash memory	512 MB	512 MB	512 MB	512 MB	512 MB	512 MB
Maximum power	24W	24W	24W	24W	24W	24W
Power supply (AC)						
Frequency	50/60 Hz					
Dimensions (H x W x D)	44.0 mm x 300.0 mm x 216.4 mm (1.73 in. x 11.8 in. x 8.5 in.) 0°C to 45°C					
Operating temperature						
Relative humidity	5% to 95% (non-condensing)					

Software

Item	AR161	AR161W	AR161G-L	AR169	AR169W	AR169G-L			
Basic features	DHCP server/client, PPPoE server/client, PPPoA server/client, PPPoEoA server/client, NAT, Sub interface management								
WLAN(AP)	5	t, WLAN QoS, WLA upport WLAN AP f		radio manageme	ent, WLAN user mai	nagement(Only			
WLAN(AC)	5	AP management(AC discovery/AP access/AP management),CAPWAP,WLAN user management , WLAN radio management (802.11a/b/g/n) ,WLAN QoS (WMM), WLAN security (WEP/WPA/WPA2/Key management)							
LAN	IEEE 802.1P, IEEI	E 802.1Q, IEEE 802	2.3, VLAN manage	ment, MAC addre	ess management, N	ISTP, etc.			
IPv4 unicast routing	Routing policy static route RIP OSPE IS-IS BGP								
IPv6 unicast routing	Routing policy, static route, RIPng, OSPFv3, IS-ISv6, BGP4+								
Multicast	IGMP version 1/2	2/3, PIM SM, PIM D	om, MSDP, MBGP						
VPN	IPSec VPN, GRE VPN, DSVPN, L2TP VPN								
QoS Diffserv mode, Priority mapping, traffic policing (CAR), traf avoidance (based on IP precedence/DSCP WRED), congest interface: SP/WRR/SP+WRR; WAN interface: PQ/CBWFQ), I traffic behavior, and traffic policy), HierarchicalQoS, Smart				ngestion manage FQ), MQC (traffic	ment (LAN classification,				
Security	HWTACACS aut	ACL, firewall, 802.1x authentication, AAA authentication, RADIUS authentication, HWTACACS authentication, broadcast storm suppression, ARP security, ICMP attack defense, URPF, CPCAR, blacklist, IP source tracing, PKI,							
Management and maintenance Upgrade management, device management, web-based GUI, GTL, SNMP(v1, Auto-Config, site deployment using USB disk, CLI, SSH (v1/v2)				IMP(v1/v2c/v3), RM	on, ntp, cwmp,				

# Table2: AR160Fs Technical Specifications

ltem	AR161F	AR161F-DGP	AR161FW	AR161FG-L	AR161FGW-L
		Hardv	vare		
WAN speed with services* (IMIX)	150 Mbps	150 Mbps	150 Mbps	150 Mbps	150 Mbps
Number of recommended users	50	50	50	50	50

Item	AR161F	AR161F-DGP	AR161FW	AR161FG-L	AR161FGW-L
Fixed WAN ports	1x GE Combo	1x GE Combo (Support Dying gasp)	1x GE Combo	1x GE Combo	1x GE Combo
Fixed Ethernet switching ports	4 x GE(can be configured as WAN interfaces)	4 x GE(can be configured as WAN interfaces)	4 x GE(can be configured as WAN interfaces)	4 x GE(can be configured as WAN interfaces)	4 x GE(can be configured as WAN interfaces)
Integrated LTE	-	-	-	FDD LTE	FDD LTE
Wi-Fi	-	-	802.11 b/g/n	-	802.11 b/g/n
USB 2.0 ports	1	1	1	1	1
Console ports	1	1	1	1	1
Memory size	512 MB	512 MB	1 GB	512 MB	512 MB
Flash memory	512 MB	512 MB	512 MB	512 MB	512 MB
Maximum power	24W	24W	24W	24W	24W
Power supply (AC)	100 V to 240 V	100 V to 240 V			
Frequency	50/60 Hz				
Dimensions (H x W x D)	44.0 mm x 300.0 mm x 216.4 mm (1.73 in. x 11.8 in. x 8.5 in.)				
Operating temperature	0°C to 45°C				
Relative humidity	5% to 95% (non-co	ondensing)			
		Softv	vare		
Basic features	DHCP server/client, management	PPPoE server/client, F	PPOA server/client, P	PPoEoA server/client,	NAT, Sub interface
WLAN(AP)	-	VLAN QoS, WLAN see WLAN models suppo	•	anagement, WLAN u: )	ser
WLAN(AC)	AP management(AC discovery/AP access/AP management),CAPWAP,WLAN user management , WLAN radio management (802.11a/b/g/n) ,WLAN QoS (WMM), WLAN security (WEP/WPA/WPA2/Key management)				
LAN	IEEE 802.1P, IEEE 802.1Q, IEEE 802.3, VLAN management, MAC address management, MSTP, etc.				
IPv4 unicast routing	Routing policy, static route, RIP, OSPF, IS-IS, BGP				
IPv6 unicast routing	Routing policy, static route, RIPng, OSPFv3, IS-ISv6, BGP4+				
Multicast	IGMP version1/2/3, PIM SM, PIM DM, MSDP, MBGP				
VPN	IPSec VPN, GRE VPN, DSVPN, L2TP VPN				

Item	AR161F	AR161F-DGP	AR161FW	AR161FG-L	AR161FGW-L		
QoS	Diffserv mode, Priority mapping, traffic policing (CAR), traffic shaping, congestion avoidance (based on IP precedence/DSCP WRED), congestion management (LAN interface: SP/WRR/SP+WRR; WAN interface: PQ/CBWFQ), MQC (traffic classification, traffic behavior, and traffic policy), HierarchicalQoS, Smart Application Control (SAC)						
Security	ACL, firewall, 802.1x authentication, AAA authentication, RADIUS authentication, HWTACACS authentication, broadcast storm suppression, ARP security, ICMP attack defense, URPF, CPCAR, blacklist, IP source tracing, PKI,						
Management and maintenance	Upgrade management, device management, web-based GUI, GTL, SNMP(v1/v2c/v3), RMON, NTP, CWMP, Auto-Config, site deployment using USB disk, CLI, SSH (v1/v2)						

# Table3: AR160Fs Technical Specifications

Item	AR161FV-1P	AR162F	AR168F	AR168F-4P	AR169F
WAN speed with services*	150 Mbps	150 Mbps	150 Mbps	150 Mbps	150 Mbps
Number of recommended users	50	50	50	50	50
Fixed WAN ports	1x GE Combo	1 x SA 1x GE Combo	1 xG.SHDSL 4-pair, 1x GE Combo	1 x G.SHDSL 4-pair, 1x GE Combo, 4 xE1, 1 x RS232	1 x VDSL2 with bonding (compatible with ADSL2+ Annex A/M. Support Vectoring), 1x GE Combo
Fixed Ethernet switching ports	4 x GE(can be configured as WAN interfaces)	4 x GE(can be configured as WAN interfaces)	4 x GE(can be configured as WAN interfaces)	4 x GE(can be configured as WAN interfaces)	4 x GE(can be configured as WAN interfaces)
Fixed voice ports	1xVE1	—	—	_	_
USB 2.0 ports	1	1	1	1	1
Console ports	1	1	1	1	1
Memory size	512 MB	512 MB	512 MB	512 MB	512 MB
Flash memory	512 MB	512 MB	512 MB	512 MB	512 MB
Maximum power	24W	36 W	24W	24W	24 W
Power supply (AC)	100 V to 240 V	·	·	·	
Frequency	50/60 Hz				
Dimensions (H x W x D)	44.0 mm x 300.0 mm x 216.4 mm (1.73 in. x 11.8 in. x 8.5 in.)				

Item	AR161FV-1P	AR162F		
Operating temperature	0°C to 45°C			
Relative humidity	5% to 95% (non-condensing)			
		Softw		
Basic features	DHCP server/client, management	PPPoE server/client, P		
Voice	RTP, SIP, SIP AG, IP PBX/TDM PBX, FXO/FX features)			
WLAN(AC)	AP management(AC discovery/AP access/ radio management (802.11a/b/g/n) ,W management)			
LAN	IEEE 802.1P, IEEE 802.1Q, IEEE 802.3, V			
IPv4 unicast routing	Routing policy, stati	c route, RIP, OSPF, IS-		
IPv6 unicast routing	Routing policy, stati	c route, RIPng, OSPFv		
Multicast	IGMP version1/2/3, PIM SM, PIM DM, M			
VPN	IPSec VPN, GRE VPN	N, DSVPN, L2TP VPN		
QoS	Diffserv mode, Priority mapping, traffic p on IP precedence/DSCP WRED), congest interface: PQ/CBWFQ), MQC (traffic class Smart Application Control (SAC)			
Security		x authentication, AA/ adcast storm suppres: racing, PKI		
Management and maintenance		ent, device managem g, site deployment usi		

# Table4: AR160Fs Technical Specifications

Item	AR169FVW	AR169FVW-8S	AR169FGW-L	AR169FGVW-L
WAN speed with services*	150 Mbps	150 Mbps	150 Mbps	150 Mbps
Number of recommended users	50	50	50	50
Fixed WAN ports	1 x VDSL2 with bonding(compatible with ADSL2+ Annex A/ M. Support Vectoring), 1x GE Combo,	1 x VDSL2 with bonding(compatible with ADSL2+ Annex A/ M. Support Vectoring), 1x GE Combo,	1 x VDSL2 with bonding(compatible with ADSL2+ Annex A/ M. Support Vectoring), 1x GE Combo	1 x VDSL2 with bonding(compatible with ADSL2+ Annex A/ M. Support Vectoring), 1x GE Combo

	AR168F	AR168F-4P	AR169F				
W	/are						
P	PPPoA server/client, PPPoEoA server/client, NAT, Sub interface						
F)	xs, voip, best, disa, :	SBC(Only voice mode	ls support voice				
	5	APWAP,WLAN user ma WLAN security (WEP	5				
′L	AN management, M	AC address managem	ient, MSTP, etc.				
5-	IS, BGP						
F۱	/3, IS-ISv6, BGP4+						
Л	SDP,MBGP						
ti	on management (LAN	shaping, congestion a N interface: SP/WRR/S vior, and traffic policy	SP+WRR; WAN				
	A authentication, RADIUS authentication, HWTACACS ssion, ARP security, ICMP attack defense, URPF, CPCAR,						

ment, web-based GUI, GTL, SNMP(v1/v2c/v3), RMON, NTP, sing USB disk, CLI,SSH (v1/v2)

Item	AR169FVW	AR169FVW-8S	AR169FGW-L	AR169FGVW-L	
Fixed Ethernet switching ports	4 x GE (can be configured as WAN interfaces)	4 x GE (can be configured as WAN interfaces)	4 x GE (can be configured as WAN interfaces)	4 x GE (can be configured as WAN interfaces)	
Fixed voice ports	4 x FXS, 1 x FXO	8 x FXS, 1 x FXO	-	4 x FXS, 1 x FXO	
Integrated LTE	-	-	FDD LTE	FDD LTE	
Wi-Fi	802.11b/g/n	802.11b/g/n	802.11b/g/n	802.11b/g/n	
USB 2.0 ports	1	1	1	1	
Console ports	1	1	1	1	
Memory size	1GB	1GB	1GB	1GB	
Flash memory	512 MB	512 MB	512 MB	512 MB	
Maximum power	24W	24W	24 W	24 W	
Power supply (AC)	100 V to 240 V				
Frequency	50/60 Hz				
Dimensions (H x W x D)	44.0 mm x 300.0 mm x 216.4 mm (1.73 in. x 11.8 in. x 8.5 in.)				
Operating temperature	0°C to 45°C				
Relative humidity	5% to 95% (non-condensing)				
Software					
Basic features	DHCP server/client, PPPoE server/client, PPPoA server/client, PPPoEoA server/client, NAT, Sub interface management				
Voice	RTP, SIP, SIP AG, IP PBX/TDM PBX, FXO/FXS, VoIP, BEST, DISA, SBC(Only voice models support voice features)				
WLAN(AP)	AP management, WLAN QoS, WLAN security, WLAN radio management, WLAN user management(Only WLAN models support WLAN AP features)				
WLAN(AC)	AP management(AC discovery/AP access/AP management),CAPWAP,WLAN user management , WLAN radio management (802.11a/b/g/n) ,WLAN QoS (WMM), WLAN security (WEP/WPA/WPA2/Key management)				
LAN	IEEE 802.1P, IEEE 802.1Q, IEEE 802.3, VLAN management, MAC address management, MSTP, etc.				
IPv4 unicast routing	Routing policy, static route, RIP, OSPF, IS-IS, BGP				
IPv6 unicast routing	Routing policy, static route, RIPng, OSPFv3, IS-ISv6, BGP4+				
Multicast	IGMP version1/2/3, PIM SM, PIM DM, MSDP, MBGP				
VPN	IPSec VPN, GRE VPN, DSVPN, L2TP VPN				

Item	AR169FVW	AR169FVW-8S	AR169FGW-L	AR169FGVW-L
QoS	Diffserv mode, Priority mapping, traffic policing (CAR), traffic shaping, congestion avoidance (based on IP precedence/DSCP WRED), congestion management (LAN interface: SP/WRR/SP+WRR; WAN interface: PQ/CBWFQ), MQC (traffic classification, traffic behavior, and traffic policy), HierarchicalQoS, Smart Application Control (SAC)			
Security		,	ation, RADIUS authenticatio ecurity, ICMP attack defension	
Management and maintenance	15 5	evice management, web-b deployment using USB disl	ased GUI, GTL, SNMP(v1/v2 <, CLI, SSH (v1/v2)	2c/v3), RMON, NTP,

# Table5: AR160Es Technical Specifications

Item	AR161EW	AR169EW	AR169EGW-L	AR161EW-M1
Hardware				
WAN speed with services* (IMIX)	600Mbps	600Mbps	600Mbps	600Mbps
Number of recommended users	50	50	50	50
Fixed WAN ports	1x GE Combo	1 x VDSL2 over POTS wi dying gasp. Support Vec 1 x GE Combo	<b>2</b>	1 x GE Combo
Fixed Ethernet switching ports	4 x GE RJ45(can be configured as WAN interfaces)			
Integrated LTE	-	-	FDD LTE Dual SIM slots, one active, one standby	-
Wi-Fi	802.11a/b/g/n/ac/ac wave2,4x4:4 MU-MIMO			
USB	1 USB3.0, compatible with USB2.0			
Serial auxiliary/console ports	1			
Memory size	1 GB			
Flash memory	512 MB			
Hard disk	-			2.5-inch hard disk (optional)

Item	AR161EW	AR169EW	AR169EGW-L	AR161EW-M1
Maximum power	24W	36W	36W	36W
Power supply (AC)	100 V to 240 V			
Frequency	50/60 Hz			
Dimensions (H x W x D)	44.0 mm x 300.0 mm x	216.4 mm (1.73 in. x 11.	8 in. x 8.5 in.)	
Operating temperature	0°C to 45°C			
Relative humidity	5% to 95% (non-conde	nsing)		
		Software		
Basic features	DHCP server/client, PPPc interface management	e server/client, PPPoA ser	ver/client, PPPoEoA server	/client, NAT, Sub
WLAN(AP)	AP management, WLAN QoS, WLAN security, WLAN radio management, WLAN user management(Only WLAN models support WLAN AP features)			
WLAN(AC)	AP management(AC discovery/AP access/AP management),CAPWAP,WLAN user management , WLAN radio management (802.11a/b/g/n) ,WLAN QoS (WMM), WLAN security (WEP/WPA/ WPA2/Key management)			
LAN	IEEE 802.1P, IEEE 802.1Q, IEEE 802.3, VLAN management, MAC address management, MSTP, etc.			
IPv4 unicast routing	Routing policy, static route, RIP, OSPF, IS-IS, BGP			
IPv6 unicast routing	Routing policy, static route, RIPng, OSPFv3, IS-ISv6, BGP4+			
Multicast	IGMP version1/2/3, PIM SM, PIM DM, MSDP,MBGP			
VPN	IPSec VPN, GRE VPN, DSVPN, L2TP VPN			
QoS	Diffserv mode, Priority mapping, traffic policing (CAR), traffic shaping, congestion avoidance (based on IP precedence/DSCP WRED), congestion management (LAN interface: SP/WRR/SP+WRR; WAN interface: PQ/CBWFQ), MQC (traffic classification, traffic behavior, and traffic policy), HierarchicalQoS, Smart Application Control (SAC)			
Security	ACL, firewall, 802.1x authentication, AAA authentication, RADIUS authentication, HWTACACS authentication, broadcast storm suppression, ARP security, ICMP attack defense, URPF, CPCAR, blacklist, IP source tracing, PKI,			
Management and maintenance		device management, web e deployment using USB c		1/v2c/v3), RMON, NTP,

Table 6: AR160Cs Technical Specifications

Item	AR169CVW	AR169CVW-4B4S		
Hardware				
WAN speed with services* (IMIX)	150 Mbps	150 Mbps		
Number of recommended users	50	50		
Fixed WAN ports	1 x VDSL2(compatible with ADSL2+ Annex A/M, Annex B/J. Support Vectoring) 1 x GE SFP	1 x VDSL2(compatible with ADSL2+ Annex A/M, Annex B/J. Support Vectoring) 1 x GE SFP		
Fixed Ethernet switching ports	4 x GE RJ45 (can be configured as WAN interfaces)	4 x GE RJ45 (can be configured as WAN interfaces)		
Fixed voice ports	4 x FXS, 1 x FXO	4 x ISDN BRI 4 x FXS, 1 x FXO		
Wi-Fi	802.11b/g/n, 2.4GHz,2x2 MIMO 802.11ac, 5GHz, 2 x 2MIMO	802.11b/g/n, 2.4GHz,2x2 MIMO 802.11ac, 5GHz, 2 x 2MIMO		
USB	1 USB3.0, compatible with USB2.0	1 USB3.0, compatible with USB2.0		
Console ports	1	1		
Memory size	512 MB	512 MB		
Flash memory	512 MB	512 MB		
Maximum power	24W	24W		
Power supply (AC)	100 V to 240 V			
Frequency	50/60 Hz			
Dimensions (H x W x D)	30 mm x 270 mm x 155 mm (1.18 in. x 11.4 in. x 6.1 in.)			
Operating temperature	0°C to 45°C			
Relative humidity	5% to 95% (non-condensing)			
Software				
Basic features	DHCP server/client, PPPoE server/client, PPPoA server/client, PPPoEoA server/client, NAT, Sub interface management			
Voice	RTP, SIP, SIP AG, IP PBX/TDM PBX, FXO/FXS, VoIP, BEST, DISA, SBC (Only voice models support voice features)			

Item	AR169CVW	AR169CVW-4B4S
WLAN(AP)	AP management, WLAN QoS, WLAN security, WLAN radio management, WLAN user management(Only WLAN models support WLAN AP features)	
WLAN(AC)	AP management(AC discovery/AP access/AP management), CAPWAP, WLAN user management , WLAN radio management (802.11a/b/g/n) , WLAN QoS (WMM), WLAN security (WEP/WPA/WPA2/Key management)	
LAN	IEEE 802.1P, IEEE 802.1Q, IEEE 802.3, VLAN management, MAC address management, MSTP, etc.	
IPv4 unicast routing	Routing policy, static route, RIP, OSPF, IS-IS, BGP	
IPv6 unicast routing	Routing policy, static route, RIPng, OSPFv3, IS-ISv6, BGP4+	
Multicast	IGMP version1/2/3, PIM SM, PIM DM, MSDP,MBGP	
VPN	IPSec VPN, GRE VPN, DSVPN, L2TP VPN	
QoS	Diffserv mode, Priority mapping, traffic policing (CAR), traffic shaping, congestion avoidance (based on IP precedence/DSCP WRED), congestion management (LAN interface: SP/WRR/SP+WRR; WAN interface: PQ/CBWFQ), MQC (traffic classification, traffic behavior, and traffic policy), HierarchicalQoS, Smart Application Control (SAC)	
Security	ACL, firewall, 802.1x authentication, AAA authentication, RADIUS authentication, HWTACACS authentication, broadcast storm suppression, ARP security, ICMP attack defense, URPF, CPCAR, blacklist, IP source tracing, PKI,	
Management and maintenance	Upgrade management, device managem v3), RMON, NTP, CWMP, Auto-Config, sit (v1/v2)	

\*Service performance depending on specific feature configuration.



The AR160 series routers are configured by selecting and installing the appropriate configuration module. The configuration module ordering information and descriptions are shown in the following tables.

# Table 1: Chassis Options

Chassis Configuration	Description
AR161	AR161,1GE \
AR161F	AR161F,1GE
AR161FG-L	AR161FG-L,1
AR161FGW-L	AR161FGW-I
AR161FW	AR161FW,10
AR161G-L	AR161G-L,10
AR161W	AR161W,1G
AR161FV-1P	AR161FV-1P,
AR162F	AR162F,1SA,
AR168F	AR168F,4 co
AR168F-4P	AR168F-4P,4 1 RS232, 1 U
AR169	AR169,1VDS
AR169F	AR169F,VDSI USB
AR169FVW	AR169FVW,1
AR169FVW-8S	AR169FVW-8
AR169FGW-L	AR169FGW-I
AR169FGVW-L	AR169FGVW
AR169G-L	AR169G-L,1\
	1

# R160 Routers

onfiguration modules:

ovide functions such as routing, switching, voice, and security. provide additional functions such as AC.

WAN,4GE LAN

COMB WAN,4GE LAN,1 USB

1GE COMB WAN, LTE FDD, 4GE LAN, 1 USB

-L,1GE COMB WAN,LTE FDD,4GE LAN,802.11b/g/n AP,1 USB

GE COMBO WAN,4GE LAN,1 USB,1 WLAN

IGE WAN,4GE LAN,LTE

GE WAN,4GE LAN,WIFI 2.4G

P,1GE COMBO WAN,4GE LAN,1 USB,1 VE1

,1GE COMBO WAN,4GE LAN,1 USB

opper pair G.SHDSL WAN, 1GE COMBO WAN, 4GE LAN, 1 USB

4 copper pair G.SHDSL WAN, 1GE COMBO WAN, 4GE LAN, 4 E1, USB

SL WAN,4GE LAN

SL over POTS with bonding WAN, 1GE COMB WAN, 4GE LAN, 1

1GE COMBO WAN,4GE LAN,1 USB,4 FXS,1FXO,1 WLAN

-8S,1GE COMBO WAN,4GE LAN,1 USB,8 FXS,1FXO,1 WLAN

L,1GE COMBO WAN,4GE LAN,1 USB,4 1 WLAN

N-L,1GE COMBO WAN,4GE LAN,1 USB,4 FXS,1FXO,1 WLAN

VDSL WAN,4GE LAN,LTE

Chassis Configuration	Description
AR169W	AR169W,1VDSL WAN,4GE LAN,WIFI 2.4G
AR169CVW	AR169CVW,1 VDSL WAN,1 GE SFP WAN,4 GE LAN,4 FXS,1 FXO,WIFI 2.4G+5G,1 USB2.0
AR169CVW-4B4S	AR169CVW-4B4S,1 VDSL WAN,1 GE SFP WAN,4 GE LAN,4 FXS,1 FXO,4 ISDN,WIFI 2.4G+5G,1 USB3.0
AR161EW	AR161EW,1*GE Combo WAN,4*GE LAN,4*4 MIMO WIFI,1*USB
AR169EW	AR169EW,1*GE Combo WAN,VDSL over POTS with bonding WAN,4*GE LAN,4*4 MIMO WIFI,1*USB
AR169EGW-L	AR169EGW-L,1*GE Combo WAN,VDSL over POTS with bonding WAN,4*GE LAN,4*4 MIMO WIFI,FDD,1*USB
AR161EW-M1	AR161EW-M1,1*GE Combo WAN,4*GE LAN,4*4 MIMO WIFI,1*USB,1*HDD

# Table 2: Power Module Options

Power Module	Description
W0ACPSE03	Adapter,0degC,40degC,90V,264V,12V/3A,C8/4pin

# Table 3: License Options

License	Description
LARODATAE01	AR160&200 Value-Added Data Package
LAR0AC01	AR160&200 AC Express License
LAROCMBEST01	AR CM&BEST License-5 telephones
LAROCMBEST02	AR CM&BEST License-25 telephones
LAR0CT01	AR CT(Call Trunk) License-5 sessions
LAR0CT02	AR CT(Call Trunk) License-25 sessions
LAR0IVR01	AR IVR(Interactive Voice Response) License-1 session
LAROSECE01	AR1608200 Value-Added Security Package

# Table 4: SD Card and USB Disk Options

SD Cards & USB Disks	Description
NUSBDSK01	Storage USB [

For more information, visit http://enterprise.huawei.com/en/ or contact the Huawei local sales office.

# Professional Service and Support

Huawei Professional Services provides expert network design and service optimization tasks, helping customers design and deploy a high-performance network that is reliable and secure, maximizing return on investment as well as reducing operational expenses.

# Company Addendum

For more information, please visit http://enterprise.huawei.com/en/ or contact your local Huawei office.



DISK,4GB,USB 2.0



### Copyright © Huawei Technologies Co., Ltd. 2017. All rights reserved.

No part of this document may be reproduced or transmitted in any form or by any means without prior written consent of Huawei Technologies Co., Ltd.

### **Trademark Notice**

. HUAWEI, and , are trademarks or registered trademarks of Huawei Technologies Co., Ltd. Other trademarks, product, service and company names mentioned are the property of their respective owners.

# **General Disclaimer**

The information in this document may contain predictive statements including, without limitation, statements regarding the future financial and operating results, future product portfolio, new technology, etc. There are a number of factors that could cause actual results and developments to differ materially from those expressed or implied in the predictive statements. Therefore, such information is provided for reference purpose only and constitutes neither an offer nor an acceptance. Huawei may change the information at any time without notice.

HUAWEI TECHNOLOGIES CO.,LTD. Huawei Industrial Base Bantian Longgang Shenzhen 518129,P.R.China Tel: +86 755 28780808

www.huawei.com